

Electric - Qmax 25 m³/h - (110 USgpm) - Hmax 23 m (75 ft)

Code: 8381064078



Indicative picture of the product

Product Data

Suction port

Threaded - 1"1/2 ISO 228 (BSP)

Delivery port

Threaded - 1"1/2 ISO 228 (BSP)

Omax

25 m³/h - 416 l/min (110 USgpm)

Hmax

23 m (75 ft)

Solids handling

20 mm (0.8")

Motor power

2.2 kW - 3 HP

Motor type

IEC standard

Winding for inverters

Cast iron frame

Motor brand

WEG W22 Premium

Weight

40 kg (88 lb)

Close-coupled self-priming centrifugal pump with electric motor

Characteristics

The J series self-priming centrifugal pumps are used in applications where a rapid priming capacity is required from demanding suction heights combined with the ability to transfer and manage polluted fluids, dirty and abrasives with suspended large diameter solids. The system is based on an inspectable pump casing which also acts as a water tank allowing a first quick priming without auxiliary systems, simplifying management of the system and reducing the time for maintenance. Within the physically permitted suction height limits, J pumps are a more comfortable and reliable solution than submersible pumps and vertical submersed impeller pumps.

Benefits

1) Rapid self-priming

Without foot valve up to a height of 7.5 m (24.5 ft)

2) High resistance

To abrasive liquids which are turbid and sandy

3) Semi-open impeller

High thickness casting impact resistant

4) Wear plate

Easily replaceable cast iron wear plate, front to the impeller

5) Easy maintenance

Removable front cover for direct access to the impeller

Applications

Industry:

clean, dirty, sandy, muddy, neutral, alkaline, acidic liquids; low viscous petroleum products, solvents even if dirty; milk of lime, caustic soda; washing, cooling, recirculation, smoke scrubbing.

Treatment:

pumping polluted corrosive wastewater containing sand, mud or solids in suspension; dosing neutralizing liquids; pumping out settled sludge.

Naval

loading and unloading; bilge pumping; washing, firefighting, stripping, sanitary duty and circulation.

Agriculture:

surface irrigation; liquid manure oxygenation; transfer and spraying liquid manure or fertilizers; distribution of liquid animal feed; transfer of wine must; washing.

Varisco S.r.I. has certified its Quality, Environment and Safety Management System in accordance with the requirements of the international standard ISO 9001-14001-45001, recognized by the Lloyd Register.



Performance Curves

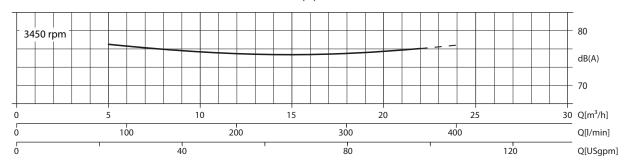
Test according to UNI EN ISO 9906 standard - level 2B

Test liquid: clean water, density 1.000 kg/m³ Spherical solids handling: D.20 mm (0.8") Priming time 3.450 rpm: 20s from 1,5 m (5 ft)

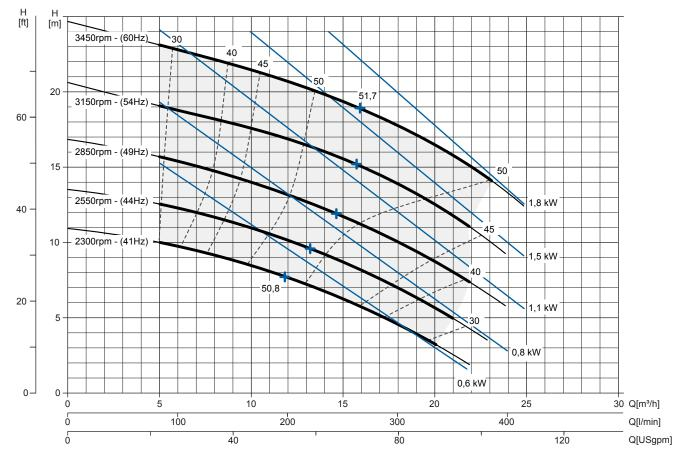
Installed power: 2.2 kW - 3 HP

Noise curve

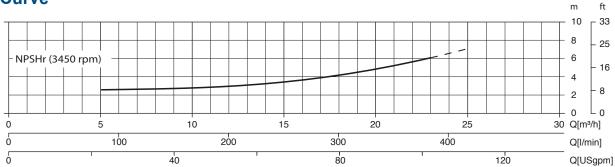
dB(A)=max noise level at 1 m



Multiple speed curve



NPSHr Curve





TECHNICAL DATA

Pump

	14.440.740		
Pump model	J 1-110 T10		
Qmax [3.450 rpm]	25 m³/h - 416 l/min (110 USgpm)		
Hmax [3.450 rpm]	23 m (75 ft)		
Suction port	Threaded - 1"1/2 ISO 228 (BSP)		
Delivery port	Threaded - 1"1/2 ISO 228 (BSP)		
Impeller type	Semi-open. 3 vanes		
Solids handling	20 mm (0.8")		
Casing	EN 1561 EN-GJL-200 cast iron + QPQ		
Impeller	EN 1561 EN-GJL-200 cast iron + QPQ		
Wear plate	EN 1561 EN-GJL-200 cast iron + QPQ		
Non-return valve	Check-valve. NBR		
Shaft	C45E EN steel		
Mechanical seal	Silicon carbide / Silicon carbide		
Elastomers	NBR		
Lubrication	Grease		
QPQ: type of nitrocarburizing case hardening that increases corrosion resistance, made in three steps; nitrocarburize+oxidize, polish, and post-oxidize			

Motor

Mains supply (Three-phase)	220 VD/380 VY ± 5%	230 VD/400 VY ± 10%	240 VD/415 VY ± 5%	260 VD/460 VY ± 10%	280 VD/480 VY ± 5%	
Frequency (Nominal speed)	50	50 Hz ± 3% / 2.900 rpm			60 Hz ± 3% / 3.450 rpm	
Absorbed current	7.91/4.58 A	7.75/4.45 A	7.56/4.37 A	6.89/3.89 A	6.9/4.03 A	
Starting Current Is/In	7.1	7.5	8	8.4	8.6	
Efficiency (100%)	85.9% (IE3)	85.9% (IE3)	86.5% (IE3)	86.5% (IE3)	86.5% (IE3)	
Model	WEG W22 Premium					
Standards	IEC 60034-1					
Construction	Cast iron. TEFC					
Mounting arrangement	IM 2101 B34					
No. poles	2					
Rated power	2.2 kW - 3 HP					
Degree of protection	IP55					
Markings	CE. UL. CSA. EAC					
Insulation class/Temperature	F/80°K					
Duty type	Continuous - S1 Variable - suitable for inverter use (30-60 Hz)					
Temperature sensors	PTC, available as option					

Arrangement

Model	Close-coupled N
Dimensions	171 x 517 x 239 mm (6.73 x 20.34 x 9.39")
Painting	Polyurethan enamel, average thickness of 100 μm
Color	RAL 5010 blue (standard)
Features	Close-coupled with rigid coupling "N"
Height connection	0.17 m (0.55 ft)

Options

Flanged ports DN40 PN16 EN1092-2 Type B	cod. 10042259
Flanged ports 1"1/2 ANSI B16.1 Class 125 R.F.	cod. 10042817
Automatic mechanical seal greaser	cod. 10008316
Integrated VSD motor inverter	Available by 2021

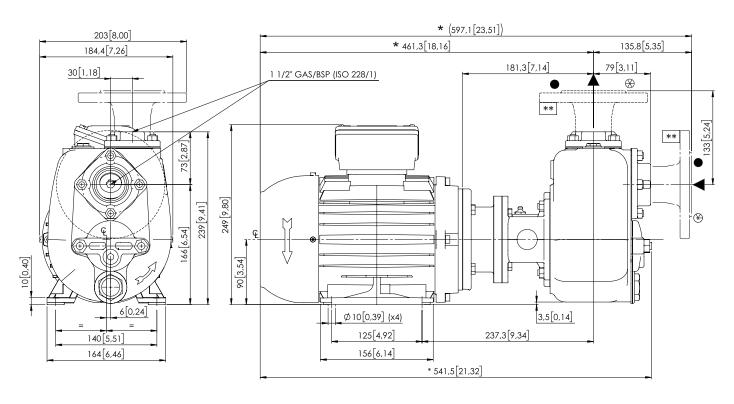
Weight

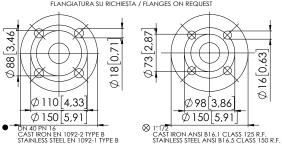
Net weight	40 kg (88 lb)



DIMENSIONS

mm [in]





PACKAGING DIMENSIONS

Dimensions

JE 1-110 T10 NT22 (L x W x H mm) Gross weight (pump + packing) 720 x 270 x 480 + BOX 44 Kg

